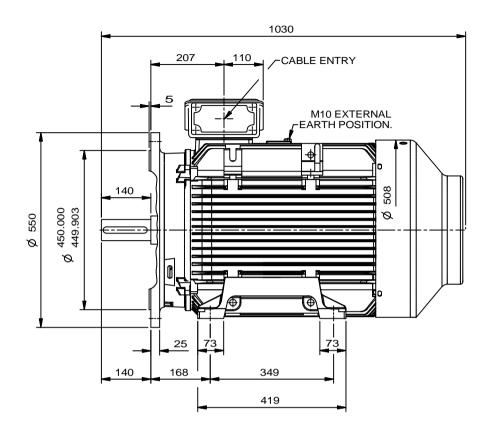
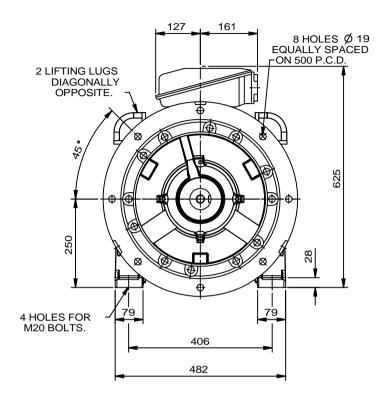
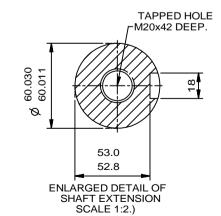
www.tamel.pl





NOTE:-TERMINAL BOX CAN BE MOUNTED (RIGHT OR LEFT) BY REFITTING FEET AND LIFTING LUGS 90 IN APPROPRIATE DIRECTIONS. CABLE ENTRY CAN BE SUPPLIED IN ANY ONE OF FOUR INTERVALS. POSITIONS AT 90



ALL DIMENSIONS IN MILLIMETRES FIRST ANGLE



PROJECTION

Produced by **Tamels**, a company of **NB**

SHEET

2.5 ENDPLAY WILL BE PROVIDED FOR ENDTHRUST PROTECTION WHEN CUSTOMERS NOTIFY US OF THEIR INTENTION TO USE RIGID COUPLINGS AND DRIVEN MACHINES WITHOUT ENDPLAY.

TITLE

OUTLINE DIMENSIONS OF STANDARD FOOT/FLANGE MOUNTED METRIC A.C. MOTOR. TOTALLY ENCLOSED FAN VENTILATED. FRAME SIZE: W-DF250M-H (2 POLE ONLY.)

				L
		NAME	DATE	
С	DRAWN	JM	01-10-10	H
	CHECKED	KC	01-10-10	ľ
	SCALE	1:8		Γ

M8710 DRG. No. DRG. REF.

REVISION:

DATE