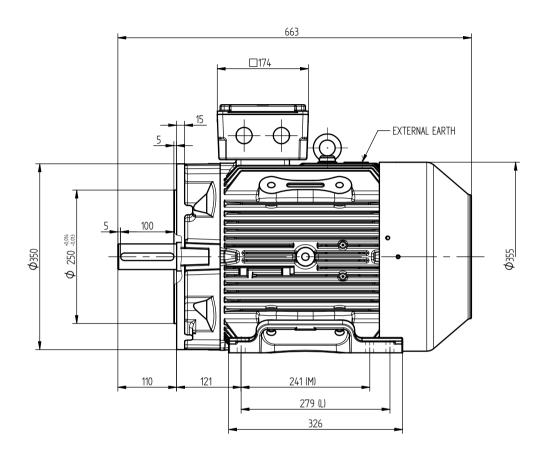
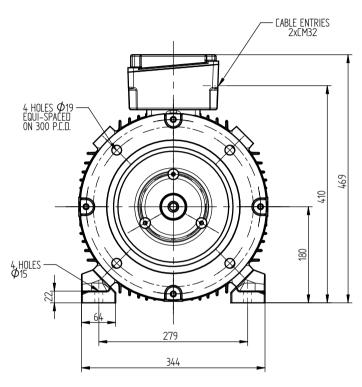
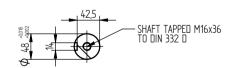
www.tamel.pl







TERMINAL BOX POSITION:- CAN BE ARRANGED AT EITHER 9,12 OR 3 O'CLOCK.

STANDARD TERMINAL BOX POSITION IS 12 O'CLOCK AS SHOWN.

CONDUIT ENTRIES:- TERMINAL BOX CAN BE ROTATED AT 90°INTERVALS

(CONDUIT ENTRY POSITION SHOWN FOR ILLUSTRATION ONLY).

ALL DIMENSIONS IN MILLIMETERS

FIRST ANGLE
PROJECTION



Produced by **Tamels**.a. a company of **News**

SHEET SIZE A3

OUTLINE DIMENSION DRAWING W CAST IRON TOTALLY ENCLOSED FAN COOLED 180L/M FRAME D FLANGE AND FEET MOUNTED MOTOR.

	NAME	DATE
DRAWN	JM	23-03-11
CHECKED		
CLVIE	1.	. 5

IRG. No. W47GH0109T					
DRG. REF.	RG RFF				
REVISION:		DATE:			